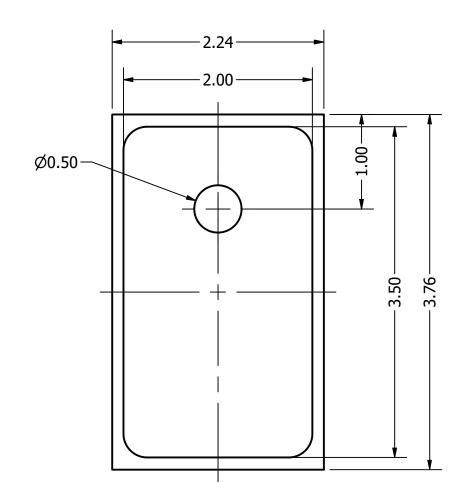


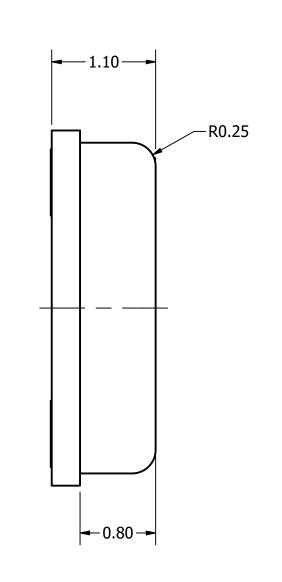
		1		
Part Number:		DRAWN	7/25/2010	
MM034202-11		CJ	7/25/2018	
	†ZUZ-II	CHECKED	8/16/2018	
		C.H.	0,10,2010	
Description:	1C M:	APPROVED	0/16/2010	
Analog MEM	IS Microphone	C.E.	8/16/2018	

This document contains data proprietary to DB Unlimited. Any use or reproduction, in any form, without prior written permission of DB Unlimited is prohibited. All terms and conditions can be found at www.dbunlimitedco.com

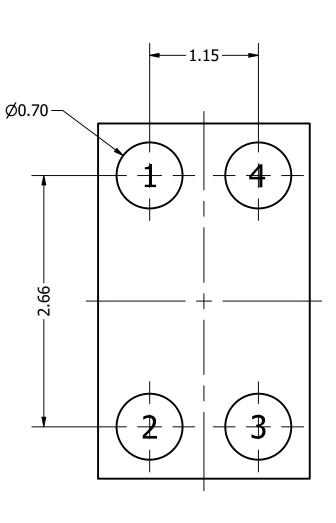
## Top View



## Side View



## **Bottom View**



Pin 1	Pin 2	Pin 3	Pin 4
VDD	GND	GND	OUTPUT

Items	Specifications	Conditions					
Directivity	Omnidirectional						
Sensitivity	-42 ± 1	dB					
Frequency Range	100 ~ 10,000	Hz					
Rated Voltage	2	V					
Voltage Range	1.6 ~ 3.6	V	REVISION HISTORY				
Output Impedance	300	Ω	REV	DESCRIPTION	DATE	APPROVED	
Max. Rated Current	0.19	mA		Released from Engineering	8/16/2018	C.E.	
Power Supply Rejection	-72	dB	NOTES				
Storage Temperature	-40 ~ +105	°C	1) All dimensions are in mm unless otherwise noted				
Operating Temperature	-40 ~ +105	°C	2) All tolerances are $\pm$ 0.1 mm unless otherwise noted				
Signal to Noise Ratio	59	dB	3) All parts meet RoHS				
Mount Type	Surface Mount		4) Subject to change or redrawn without notice				
Connection Method	Surface Mount Pads						
4		3	Λ	2		1	