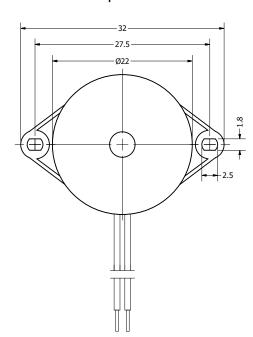


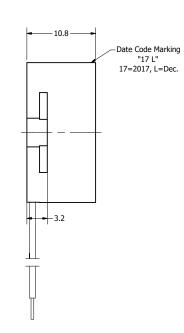
			1	
	Part Number:		DRAWN	12/5/2017
	10004510 1		CJ	12/5/2017
	IP224	<del>1</del> 512-1	CHECKED	12/6/2017
			P.D.	12/0/2017
	Description: Piezo Indicato	Todicator	APPROVED	12/6/2017
	Piezo	indicator	C.E.	12/6/2017

This document contains data proprietary to DB Unlimited. Any use or reproduction, in any form, without prior written permission of DB Unlimited is prohibited. All terms and conditions can be found at www.dbunlimitedco.com

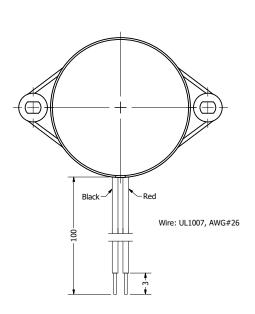
## Top View



## Side View



## **Bottom View**



	Items	Specifications	Conditions						
	Min. Sound Pressure Level	95	dB (@ 10cm)						
	Tone	Single							
	Resonant Frequency	4,500 ± 500	Hz	REVISION HISTORY					
	Rated Voltage	12	V	REV	DESCRIPTION	DATE	APPROVED		
	Voltage Range	3 ~ 30	V		Released from Engineering	10/21/2013	J.S.		
$^{\prime}$	Max. Rated Current	3	mA	1	Update flange hole shape, drawing template	12/6/2017	C.E.		
^	Storage Temperature	-20 ~ +60	°C		NOTES				
	Operating Temperature	-20 ~ +60	°C		All dimensions are in mm unless otherwise noted				
	Connection Method	Lead Wires			2) All tolerances are ± 0.5 mm unless otherwise noted				
	Mount Type	Flange Mount			3) All parts meet RoHS				
	Housing Material	ABS			4) Subject to change or redrawn without notice				
	Weight	5	g						