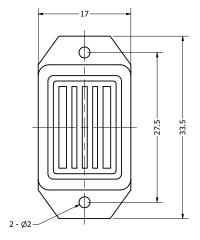


		1		
IE330403_1		DRAWN	E /20 /2010	
		CJ	5/20/2019	
		CHECKED	5/21/2019	
		C.H.	3,21,2013	
Description:	anical Indicator	APPROVED	5/21/2019	
Liectio-Mech		C.E.	3,21,2019	

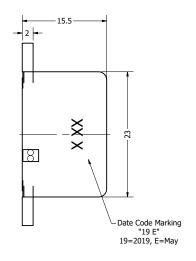
This document contains data proprietary to DB Unlimited. Any use or reproduction, in any form, without prior written permission of DB Unlimited is prohibited. All terms and conditions can be found at www.dbunlimitedco.com

Top View

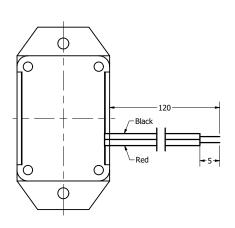


Weight

Side View



Bottom View



4) Subject to change or redrawn without notice

Additional considerations can be found at www.dbunlimitedco.com/technical-articles.

Items	Specifications	Conditions					
Min. Sound Pressure Level	70	dB (@ 10cm)					
Tone	Single						
Resonant Frequency	400	Hz	REVISION HISTORY				
Rated Voltage	3	V	REV	DESCRIPTION	DATE	APPROVED	
Voltage Range	2 ~ 4	V		Released from Engineering	10/21/2013	J.S.	
Max. Rated Current	20	mA	1	Updated to new drawing template, weight, temps	5/21/2019	C.E.	
Storage Temperature	-20 ~ +70	°C	2	Updated max. rated current	11/16/2021	P.D.	
Operating Temperature	-20 ~ +65	°C	NOTES				
Connection Method	Lead Wires		All dimensions are in mm unless otherwise noted				
Mount Type	Flange Mount		2) All tolerances are ± 0.5 mm unless otherwise noted				
Housing Material	ABS		3) All parts meet RoHS				